
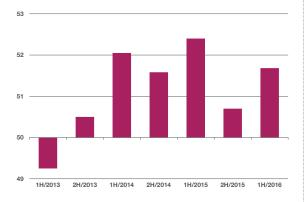


# Asian Cities Report Vietnam Industrial Land

2H 2016

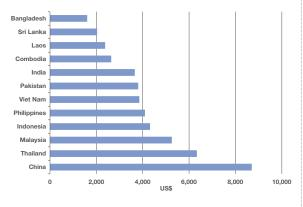


# GRAPH 1 = Average manufacturing PMI, 1H/2013-1H/2016



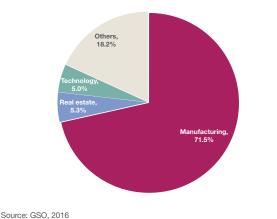
Source: FocusEconomic

# GRAPH 2 = Manufacturing workers' annual salary in 2015



Source: Jetro, 2015

# GRAPH 3 = Foreign direct investment, 1H/2015



#### Overview

In 1H/2016, there was a new wave of foreign direct investment (FDI) flowing into Viet Nam. Investor confidence pushed higher upon the conclusion of the Trans-Pacific Partnership (TPP) and EU-Vietnam Free Trade Agreement (EVFTA) negotiations at the end of 2015. These free trade agreements are expected to create expanded and new routes for goods produced in Viet Nam to major global exports markets such as the US, Europe and Japan.

Viet Nam's regional and global competitiveness has been strengthened not only by effective policymaking incentivising secondary sector growth, but also by slightly diminished competition from China in the wake of steadily increasing labour costs. Higher direct labour costs have strained labour-intensive industries such as garment, textile, processing and manufacturing, and sent many international companies seeking regional alternatives offering favourable trade agreements, domestic policies and factors of production. With one of the region's most competitive labour costs at approximately half that of China. and its expanding infrastructure. Viet Nam stands out as the ideal recipient of the outbound wave of foreign companies from China.

As a result of new inflows, Viet Nam's secondary sector has continuously expanded since 1H/2013, and the manufacturing purchasing management index (PMI) has remained higher than the expansion threshold of 50 points.

# FDI and demand for industrial land

In 1H/2016, 1,145 new projects registered capital of US\$7.5 billion, an increase of 95% year-onyear (YoY). The processing and manufacturing sector received the most attention, with a 71% share of registered FDI. Geographically, Hai Phong and Ha Noi were the best performers, with a cumulatively registered FDI of approximately 30%, followed by Binh Duong with

9% and Dong Nai with 8%. East Asian manufacturing giants remained dominant in 1H/2016. The most prominent investments were from Korean high-tech manufacturers, such as LG's US\$1.5 billion OLED screen factory in Hai Phong. Korean investments accounted for 35% of total registered FDI with US\$4 billion, followed by Japan with US\$1.2 billion and Singapore with US\$1.1 billion.

In order to seize market share in an expanding economy, both international and domestic developers have expedited the development of new industrial parks: Becamex IDC (Viet Nam) selected Binh Phuoc province in the Southeast Region for the development of a new industrial park with 4,600 ha; Vietnam Singapore Industrial Park (VSIP) selected Nghe An province in the North Central Coast Region for the development of a new industrial park with 750 ha; and Amata (Thailand) selected Dong Nai province in the Southeast Region for the development of a new industrial park with 410 ha.

In 1H/2016, there was approximately 1,425 ha of newly-leased area in Viet Nam's industrial parks. totalling approximately 28,500 ha, increasing 5% since yearend 2015. At the same time, six newly operational industrial parks supplied approximately 700 ha of leasable area, bringing the total to 218 industrial parks with an area of 59,700 ha and a leasable area of approximately 41,000 ha.

As demand outpaced supply, average industrial park occupancy increased to 70%, 3 percentage points higher than the beginning of the year. Current supply will be heavily diluted by 16 industrial parks in planning, with a tentatively proposed supply of 18,600 ha of leasable area.

# Southern Viet Nam Ho Chi Minh City

Although having international air and seaports, most HCMC industrial parks are located in semi-rural districts. Focus has steadily shifted

toward high-tech industries, while labour- and land-intensive industries are encouraged less.

Industrial parks in HCMC have the most convenient locations and therefore the highest rents amongst the southern provinces. However, as a result of higher labour costs, newly-developed industrial parks are pressed to increase occupancy.

The processing and manufacturing sector received only US\$66 million of registered FDI in 1H/2016, equivalent to 13% of the total inflow to HCMC.

#### Surrounding provinces

With good proximity to HCMC's ports and large land banks, Binh Duong and Dong Nai have consolidated their positions as industrial centres of southern Viet Nam, with each province attracting approximately US\$1 billion to the processing and manufacturing sector in 1H/2016.

While previously an industrial park development laggard, Long An has had increased interest, with 16 operating industrial parks supplying approximately 3,000 ha of leasable space. In 1H/2016, Long An received approximately US\$350 million of registered FDI, the highest among the Mekong provinces. Nevertheless, as rents are relatively high, the average industrial park occupancy in Long An was low, at less than 60%.

# **Northern Viet Nam** Hai Phong

With a large and improving international port system, Hai Phong remained a strong destination in northern Viet Nam, with industrial parks such as Nomura and Nam Cau Kien having occupancies from 90-100%. However, Hai Phong's average rent is relatively high, due to a lack of effective policies incentivising developers, consequently dampening average occupancy.

The local government's recent efforts to improve the doingbusiness environment have had a positive effect. In 1H/2016. Hai Phong received the most FDI, with US\$1.8 billion of registered capital. Trang Due is the most appealing industrial park, with its comprehensive infrastructure. In 1H/2016, this industrial park received large investments from notable companies such as LG (US\$1.5 billion) and SL Electronics (US\$425 million).

#### Ha Noi and surroundings

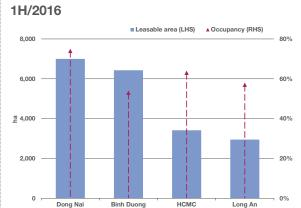
While Ha Noi and the surrounding provinces are strongly supported by Noi Bai International Airport, there are no nearby seaports and air transport is not feasible for many industries. As such, attractive incentives have been mobilised that target higher-value product industries. The results have been clear, with industrial park occupancy in the region typically exceeding 70%. Although successful, this region could become more competitive through increased investment in highway systems connecting to China and Hai Phong's seaports.

In 1H/2016, other northern provinces remained attractive, with Bac Ninh's industrial parks receiving US\$563 million of registered FDI and Vinh Phuc's receiving US\$563 million.

While Ha Noi's industrial parks are less attractive, due to the fact that average rents are near-double that of neighbouring competitors, along with relatively higher labour costs, the city remains competitive among high-tech firms as evidenced by Samsung's recent R&D investment of US\$300 million.

# GRAPH 4 Industrial land supply and performance, 2013-1H/2016 Leasable area (LHS) -Occupancy (RHS) 42.000 40.000 ha 38.000 36.000

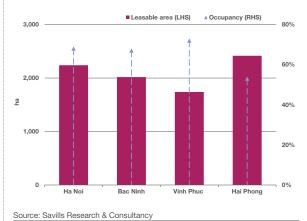
GRAPH 5 Southern Viet Nam supply and performance,



Source: Savills Research & Consultancy

Source: MPI, 2016

# GRAPH 6 Northern Viet Nam supply and performance, 1H/2016



#### **ASIA PACIFIC HEADQUARTERS**

23/F Two Exchange Square, Central, Hong Kong Tel: (852) 2842 4400 Fax: (852) 2868 4386

Robert McKellar - Executive Chairman, Asia Pacific Christian Mancini - CEO, Asia Pacific (Ex Greater China)

Raymond Lee - CEO, Greater China Christopher J Marriott - CEO, South East Asia Paul Craig - CEO, Australia & New Zealand



#### **HONG KONG SAR**

Savills (Hong Kong) Limited 23/F Two Exchange Square , Central, Hong Kong Tel: (852) 2842 4534 Fax: (852) 2869 6738 Contact: Raymond Lee E-mail: rlee@savills.com.hk EA Co. Licence: C-002450

#### **Savills Valuation and Professional Services Limited**

28/F Two Exchange Square, Central, Hong Kong Tel: (852) 2801 6100 Fax: (852) 2501 5810 Contact: Charles Chan E-mail: ccchan@savills.com.hk EA Co. Licence: C-023750

# **Savills Property Management Holdings Limited**

8/F Cityplaza One, 1111 King's Road, Talkoo Shing, Hong Kong Tel: (852) 2534 1628 Fax: (852) 2508 1883 Contact: Johnnie Chan E-mail: jckchan@savills.com.hk EA Co. Licence: C-002955

# Savills Guardian (Holdings) Limited

7/F Cityplaza One, 1111 King's Road, Taikoo Shing, Hong Kong Tel: (852) 2512 1838 Fax: (852) 2887 3698 Contact: Peter Ho E-mail: peterho@savillsguardian.com.hk

EA Co. Licence: C-004089

#### **MACAU SAR**

Savills - Macau Savills (Macau) Limited

Suite 1309-10, 13/F Macau Landmark, 555 Avenida da Amizade, Macau

Tel: (853) 8506 6288 Fax: (853) 2878 1805 Contact: Franco Liu E-mail: fliu@savills.com.mo

#### **CHINA**

# Savills - Shanghai

25/F Two ICC, 288 South Shaanxi Road, Shanghai 200031, PRC Tel: (86) 21 6391 6688 Fax: (86) 21 6391 6699

#### Savills - Beijing

2101 East Tower, Twin Towers, B-12 Jianguomenwai Avenue, Chaoyang District

Beijing 100022, China Tel: (86) 10 5925 2288 Fax: (86) 10 5925 2299 Contact: Billy Chau E-mail: Billy.Chau@savills.com.cn

Contact: Albert Lau E-mail: Albert.Lau@savills.com.cn

# Savills - Guangzhou

Room 906, R & F Centre, 10 Hua Xia Road, Zhu Jiang New Town

Guangzhou, 510623, China

Tel: (86) 3892 7168 Fax: (86) 3892 7030

Contact: Woody Lam E-mail: Woody.Lam@savills.com.cn

#### Savills - Shenzhen

Unit A, 5/F, Anlian Plaza, 4018 Jintian Road, Futian District, Shenzhen 518026, China

Tel: (86) 755 8828 5707 Fax: (86) 755 8828 5676 Contact: Woody Lam E-mail: Woody.Lam@savills.com.cn

Offices in Chengdu, Chongqing, Dalian, Hangzhou, Nanjing, Qingdao, Shenyang, Hill, Adelaide, Perth, Brisbane, Gold Coast and Sunshine Coast. Tianjin, Xiamen, Xi'an, Zhuhai

## **ASIA**

# Savills - Indonesia

PT Savills Consultants Indonesia Panin Tower - Senayan City 16th Floor, Unit C JI. Asia Afrika Lot. 19 Jakarta 10270, Indonesia

Tel: +62 (21) 293 293 80 Fax: +62 (21) 293 293 81 Contact: Jeffrey Hong Email: jeffrey.hong@savills.co.id

# Savills - Japan

Savills Japan Co., Ltd 15/F Yurakucho ITOCiA 2-7-1 Yurakucho, Chiyoda-ku Tokyo 100-0006, Japan Tel: (81) 03 6777-5150 Fax: (81) 3-6777-5105

Contact: Christian Mancini E-mail: cmancini@savills.co.jp

#### Savills - Korea

Savills Korea

13/F Seoul Finance Center, 84 Taepyungro-1-ga

Chung-gu, Seoul, Korea 100-768

Tel: (82) 2 2124 4201 Fax: (82) 2 2124 4188 Contact: K.D. Jeon E-mail: kdjeon@savills.co.kr

## Savills - Malaysia

Savills (Malaysia) Sdn Bhd

Level 9, Menara Milenium, Jalan Damanlela, Bukit Damansara

50490 Kuala Lumpur, Malaysia

Tel:+603 2092 5955

Contact: Christopher Boyd Email: chris.boyd@savills.com.my

# Savills - Philippines

KMC MAG Group

8/F Floor Sun Life Centre, 5th Ave Bonifacio Global City 1634, Philippines

Tel: (632) 403-5519

Contact: Michael McCullough Email: michael@kmcmaggroup.com

#### Savills - Singapore

Savills (Singapore) Pte Ltd.

30 Cecil Street, #20-03 Prudential Tower, Singapore 049712

Tel: (65) 6836 6888 Fax: (65) 6836 2668

Contact: Chris Marriott E-mail: cjmarriott@savills.asia

#### Savills - Taiwan

Savills (Taiwan) Limited

21/F Cathay Landmark, No.68, Sec. 5, Zhongxiao E. Road

Xinyi District, Taipei City 110, Taiwan

Tel: (886) 2 8789 5828 Fax: (886) 2 8789 5929 Contact: Cynthia Chu E-mail: cchu@savills.com.tw

Office in Taichung

#### Savills - Thailand

Savills (Thailand) Limited

26/F Abdulrahim Place, 990 Rama IV Road Silom, Bangrak, Bangkok 10500, Thailand Tel: (66) 2 636 0300 Fax: (66) 2 636 0339

Contact: Robert Collins E-mail: rcollins@savills.co.th

Office in Pattaya

#### Savills - Vietnam

Savills Vietnam Ltd. Co.

18/F, Fideco Tower, 81-85 Ham Nghi Street District 1, Ho Chi Minh City, Vietnam

Tel: (84) 8 3823 9205 Fax: (84) 8 3823 4571

Contact: Neil MacGregor E-mail: nmacgregor@savills.com.vn

Office in Hanoi

# **AUSTRALIA**

#### Savills - Australia

Savills (Aust) Pty Ltd.

Level 7, 50 Bridge Street, Sydney, Australia Tel: (61) 2 8215 8888 Fax: (61) 2 8215 8899 Contact: Paul Craig E-mail: pcraig@savills.com.au

Offices throughout Sydney, Parramatta, Canberra, Melbourne, Notting

#### **NEW ZEALAND**

#### Savills - New Zealand

Level 8, 33 Shortland Street, Auckland NZ 1010

Tel: (64) 9 951 5911

Contact: Paddy Callesen E-mail: pcallesen@savills.co.nz

#### **NORTH AMERICA**

Savills - New York

Savills Studley

399 Park Avenue, 11th Floor, New York, NY 10022 Tel: (1) 212 326 8610 Fax: (1) 212 326 1034

Contact: Mitchell Steir E-mail: msteir@savills-studley.com

# **UNITED KINGDOM / EUROPE / SOUTH AFRICA**

#### Savills - Europe

33 Margaret Street, London W1G 0JD

Tel: (44) 207 499 8644 Fax: (44) 207 495 3773

Contact: Jeremy Helsby E-mail: jhelsby@savills.com
Offices throughout the United Kingdom, Belgium, France, Germany, Hungary, Italy, Netherlands, Poland, Spain and Sweden. Associate offices in Austria, Greece, Norway, Portugal, Russia, Turkey and South Africa.

#### Savills, the international real estate advisor established in the UK since 1855 with a network of over 700 offices and associates globally.

This document is prepared by Savills for information only. Whilst reasonable care has been exercised in preparing this document, it is subject to change and these particulars do not constitute, nor constitute part of, an offer or contract; interested parties should seek independent professional advice from lawyer, accountant and surveyor and should not rely on the statements or representations of fact but must satisfy themselves by inspection or otherwise as to the accuracy. No person in the employment of the agent or the agent's principal any authority to make any representations or warranties whatsoever in relation to these particulars and Savills cannot be held responsible for any liability whatsoever or for any loss howsoever arising from or in reliance upon the whole or any part of the contents of this document. This publication may not be reproduced in any from or in any manner, in part or as a whole without written permission of the publisher, Savills (Hong Kong) Limited. 2016 (XI/16)